UD2006FR

Planar Ultrafast Rectifier Low VF type, 20A, 600V, 1.4V, TO-220F-2FS



Features

- V_F=1.4V max. (I_F=20A)
- VRRM=600V
- $t_{rr}=60$ ns (typ.)

Specifications

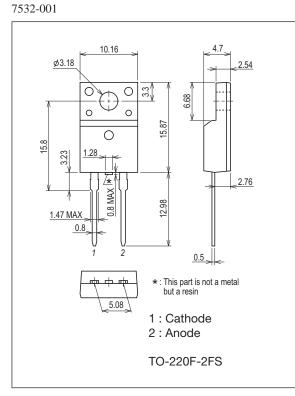
Absolute Maximum Ratings at Ta=25°C

Parameter	Symbol	Conditions	Ratings	Unit
Repetitive Peak Reverse Voltage	VRRM	DC bias	600	V
Average Output Current	lo	50Hz resistive load, Sine wave Tc=32°C	20	А
R.M.S Forward Current	I _F (RMS)	Tc=25°C (SANYO's ideal heat dissipation condition) Package limited, DC	24	А
Surge Forward Current	IFSM	50Hz sine wave 1pulse	180	А
Junction Temperature	Tj		150	°C
Storage Temperature	Tstg		-55 to +150	°C

Stresses exceeding Maximum Ratings may damage the device. Maximum Ratings are stress ratings only. Functional operation above the Recommended Operating Conditions is not implied. Extended exposure to stresses above the Recommended Operating Conditions may affect device reliability.

Package Dimensions

unit : mm (typ)



Product & Package Information • Package : TO-220F-2FS

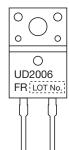
PackageJEITA, JEDEC

: SC-67

• Minimum Packing Quantity : 50 pcs./magazine

Marking

Electrical Connection



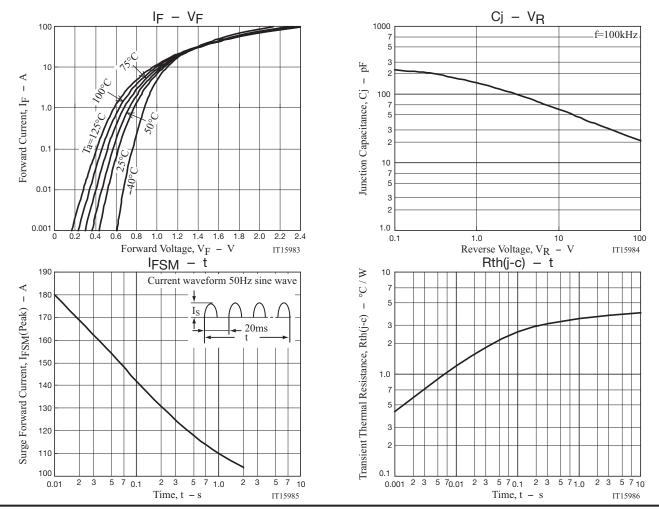


Electrical Characteristics at Ta=25°C

Parameter	Symbol	Conditions	Ratings			Unit
			min	typ	max	
Reverse Voltage	VR	IR=1mA	600			V
Forward Voltage	VF	IF=20A		1.2	1.4	V
Reverse Current	IR	V _R =600V			20	μΑ
Reverse Recovery Time	t _{rr} 1	I _F =10A, di / dt=100A/µs		75	150	ns
	t _{rr} 2	IF=0.5A, IR=1A		60		ns
Thermal Resistance	Rth(j-c)	Junction -Case : Smoothed DC			4	°C/W

Electrical Characteristics at Ta=125°C

Parameter	Symbol	Conditions	Ratings			Unit
			min	typ	max	Unit
Reverse Current	IR	VR=600V			200	μΑ



ON Semiconductor and the ON logo are registered trademarks of Semiconductor Components Industries, LLC (SCILLC). SCILLC owns the rights to a number of patents, trademarks, copyrights, trade secrets, and other intellectual property. A listing of SCILLC's product/patent coverage may be accessed at www.onsemi.com/site/pdf/Patent-Marking.pdf. SCILLC reserves the right to make changes without further notice to any products herein. SCILLC makes no warranty, representation or guarantee regarding the suitability of its products for any particular purpose, nor does SCILLC assume any liability arising out of the application or use of any product or circuit, and specifically disclaims any and all liability, including without limitation special, consequential or incidental damages. "Typical" parameters which may be provided in SCILLC data sheets and/or specifications can and do vary in different applications and actual performance may vary over time. All operating parameters, including "Typical" must be validated for each customer application by customer's technical experts. SCILLC does not convey any license under its patent rights nor the rights of others. SCILLC products are not designed, intended, or authorized for use as components in systems intended for surgical implant into the body, or other applications intended to support or sustain life, or for any other application in which the failure of the SCILLC product could create a situation where personal injury or death may occur. Should Buyer purchase or use SCILLC products for any such unintended or unauthorized application, Buyer shall indemnify and hold SCILLC and its officers, employees, subsidiaries, affiliates, and distributors harmless against all claims, costs, damages, and expenses, and reasonable attorney fees arising out of, directly or indirectly, any claim of personal injury or death associated with such unintended or unauthorized use, even if such claim alleges that SCILLC was negligent regarding the design or manufacture of the part. SCILLC is an Equal