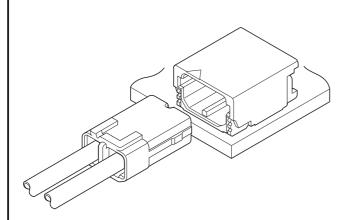


# SFH CONNECTOR



# 1.8mm pitch/Disconnectable Crimp style connectors



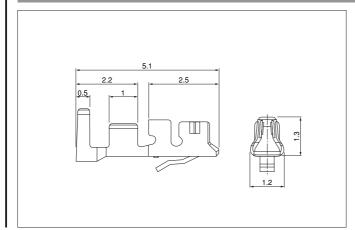
This low profile type connector with height of 3.0mm is designed for connection to stroboscope flash and realized space saving.

- Contact lance
- Countermeasure for inverse insertion and locking feature

# 7. Connector outline 4.5 - 0.1 6.2 + 0.1 6.2 + 0.1 6.2 + 0.1 6.2 + 0.1 6.2 + 0.1 6.3 + 0.1 6.4 + 0.1 6.5 + 0.1 6.5 + 0.1 6.5 + 0.1 6.5 + 0.1 6.5 + 0.1 6.5 + 0.1

- Note: 1. The above figure is the figure viewed from the connector mounting side.
  - 2. Tolerances are non-cumulative: ±0.05mm for all centers.
  - 3. The dimensions above should serve as a guideline. Contact JST for details.

## Contact



# Specifications —

Current rating: 4A AC, DC (AWG #22)Voltage rating: 350V AC, DC

Voltage rating: 350V AC, DC
 Temperature range: -25°C to +85°C

(including temperature rise in applying

electrical current)

• Contact resistance: Initial value/ 10m  $\Omega$  max.

After environmental testing/ 20m  $\Omega$  max.

 $\bullet$  Insulation resistance: 1,000M  $\Omega$  min.

• Withstanding voltage: 1,700V AC/minute

• Applicable wire: Conductor size/ AWG #30 to #22

Insulation O.D./ 0.7 to 1.3mm

\* Compliant with RoHS.

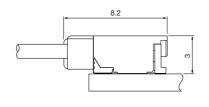
\* Refer to "General Instruction and Notice when using Terminals and Connectors" at the end of this catalog.

\* Contact JST for details.

# Standards -

Recognized E60389

⑥ Certified LR20812



MadalNia	Applicable wire			Q'ty /
Model No.	mm <sup>2</sup>	AWG#	Insulation O.D. (mm)	reel
SSFH-001T-P0.5	0.13~0.33	26~22	0.95~1.3	15,000
SSFH-002T-P0.5	0.05~0.13	30~26	0.7 ~1.25	15.000

### Material and Finish

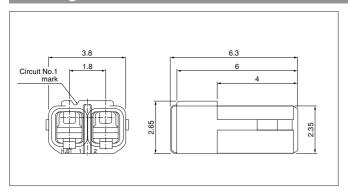
Copper alloy, tin-plated (reflow treatment)

# RoHS compliance

Contact	Crimping machine	Applicator			
Contact		Crimp applicator	Dies	Crimp applicator with dies	
SSFH-001T-P0.5	AP-K2N	MKS-L	MK/SSFH-001-05	APLMK SSFH001-05	
		_	_	_	
SSFH-002T-P0.5	AP-K2N	MKS-L	MK/SSFH-002-05	APLMK SSFH002-05	
		_	_	_	

# **SFH CONNECTOR**

# Housing



Circuits	Model No.	Q'ty / bag
2	SFHR-02V-R	1,000

Material

Thermoplastic resin, UL94V-0

# RoHS compliance

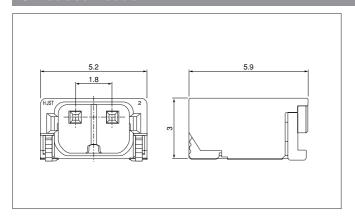
<For reference> As the color identification, the following alphabet shall be put in the underlined part.

For availability, delivery and minimum order quantity, contact JST.

R...red

L...lemon yellow

# Shrouded header



Circuits	Model No.	Q'ty / reel	
2	SM02B-SFHRS-TF	2,000	

### Material and Finish

Press pin: Copper alloy, copper-undercoated, tin-plated (reflow treatment) Wafer: Heat resisting resin, UL94V-0 Solder tab: Copper alloy, copper-undercoated, tin-plated (reflow treatment)

**RoHS compliance** This product displays (LF)(SN) on a label.

<For reference> As the color identification,

the following alphabet shall be put in the underlined part.
For availability, delivery and minimum order quantity, contact JST.

# ex. SM02B-SFHRS-TF

R...red

L...lemon yellow