

# 3.3V CMOS Low-Jitter High-Frequency XO





7.0 x 5.0mm Ceramic SMD

# **Product Features**

- 100 to 160 Frequency Range
- <1 ps RMS jitter with advanced non-PLL, patented clock circuit
- ±50ppM accuracy standard for commercial or industrial operating conditions
- RoHS compliant

# **Product Description**

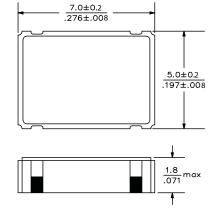
This is an enhanced high-frequency 3.3V crystal clock oscillator with superb jitter and stability over a broad range of operating conditions and frequencies. The output clock signal, generated internally with a patented oscillator design, is compatible with LVCMOS/ LVTTL logic levels.

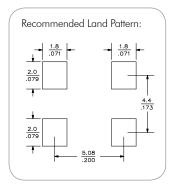
# **Applications**

The SX Series is an ideal reference clock for high-speed applications requiring low jitter, including:

- 1/10 Gigabit Ethernet
- Fibre Channel
- Serial Attached SCSI (SAS)
- Server & Storage platforms
- SONET/SDH linecards
- Passive Optical Network (PON) devices

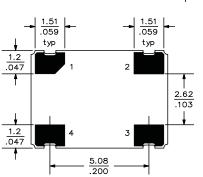
# Package:



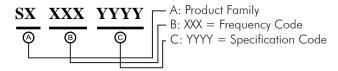


# **Pin Functions:**

Pin	Function
1	OE Function
2	Ground
3	Clock Output
4	V <sub>DD</sub>

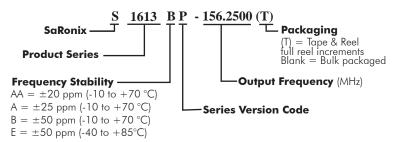


# **Part Ordering Information:**



Following the above format, Saronix-eCera part numbers will be assigned upon confirmation of exact customer requirements.

# **Legacy Ordering Information - For Reference Only:**



SaRonix-eCera™ is a Pericom® Semiconductor company • US: +1-408-435-0800 TW: +886-3-4518888

• www.saronix-ecera.com

# 3.3V CMOS Low-Jitter High-Frequency XO sx SX Series Crystal Clock Oscillator (XO) Logger \$1613XB c





**SX Series Crystal Clock Oscillator (XO) Legacy S1613XP Series** | **7.0** x **5.0**mm

## **Electrical Performance**

Parameter	Min.	Тур.	Max.	Units	Notes
Output Frequency	100		160	MHz	As specified, higher frequencies avail.
Supply Voltage	2.97	3.3	3.63	V	
Supply Current, Output Enabled			30	mA	100 to 160 MHz
Supply Current, Output Disabled			10	μΑ	Output Hi-Z
Frequency Stability			±20 to ±50	ppm	See Note 1 below
On anoting Townsonstone Barras	-20		+70	°C	Commercial (standard)
Operating Temperature Range	-40		+85	30	Industrial (standard)
Output Logic 0, V <sub>OL</sub>			10% V <sub>DD</sub>	V	
Output Logic 1, V <sub>OH</sub>	90% V <sub>DD</sub>			V	
Output Load			15	pF	
Duty Cycle	45		55	%	Measured 50% V <sub>DD</sub>
Rise and Fall Time			2	ns	Measured 20/80% of waveform
Jitter, Phase		0.25	1	ps RMS (1-σ)	10kHz to 20 MHz frequency band
Jitter, Total		25	40	ps pk-pk	100.000 random periods
Subharmonic Level			-40	dBc	

- Stability includes all combinations of operating temperature, load changes, rated input (supply) voltage changes, initial calibration tolerance (25°C), aging (1 year at 25°C average effective ambient temperature), shock and vibration.
- For specifications othere than those listed, please contact sales.

# **Output Enable / Disable Function**

Parameter	Min.	Тур.	Max.	Units	Notes
Input Voltage (pin 1), Output Enable	2.2			V	or open
Input Voltage (pin 1), Output Disable (low power standby)			0.8	V	Output is Hi-Z
Internal Pullup Resistance	50			kΩ	
Output Disable Delay			100	ns	
Output Enable Delay			1	ms	

# **Absolute Maximum Ratings**

Parameter	Min.	Тур.	Max.	Units	Notes
Storage Temperature	-55		+125	°C	

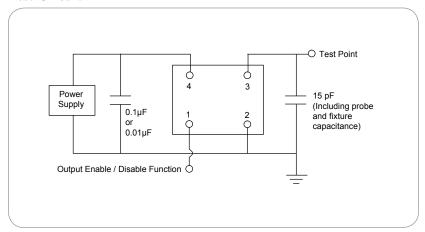


# 3.3V CMOS Low-Jitter High-Frequency XO SX SX Series Crystal Clock Oscillator (XO) Legger S1613XB Series L 70 50

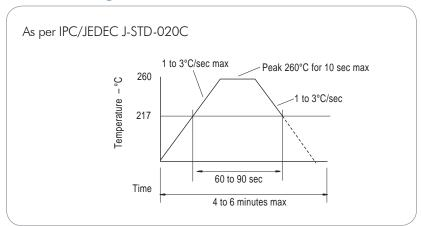




## **Test Circuit**



# **Reflow Soldering Profile**



# **Reliability Test Ratings**


This product is rated to meet the following test conditions:

Туре	Parameter	Test Condition
Mechanical	Shock	MIL-STD-883, Method 2002, Condition B
Mechanical	Solderability	JESD22-B102-D Method 2 (Preconditioning E)
Mechanical	Terminal strength	MIL-STD-883, Method 2004, Condition D
Mechanical	Gross leak	MIL-STD-883, Method 1014, Condition C
Mechanical	Fine leak	MIL-STD-883, Method 1014, Condition A2 ( $R_1 = 2x10^{-8}$ atm cc/s)
Mechanical	Solvent resistance	MIL-STD-202, Method 215
Environmental	Thermal shock	MIL-STD-883, Method 1011, Condition A
Environmental	Moisture resistance	MIL-STD-883, Method 1004
Environmental	Vibration	MIL-STD-883, Method 2007, Condition A
Environmental	Resistance to soldering heat	J-STD-020C Table 5-2 Pb-free devices (2 cycles max)



SX 3.3V REV2009\_JAN26\_01.7

# 3.3V CMOS Low-Jitter High-Frequency XO sx



**SX Series Crystal Clock Oscillator (XO)** Legacy S1613XP Series | 7.0 x 5.0mm

# **Typical Phase Noise**

